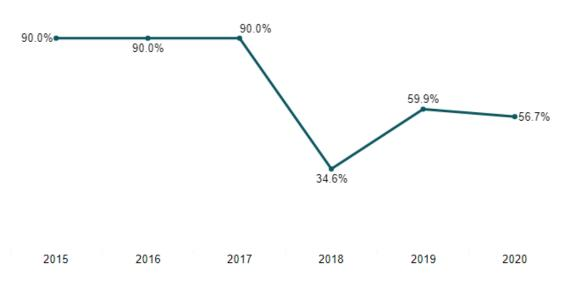
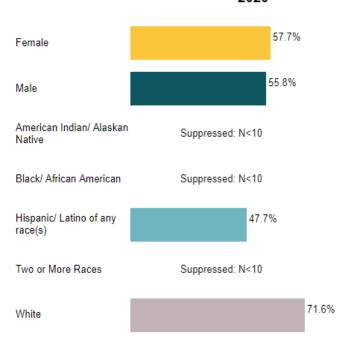
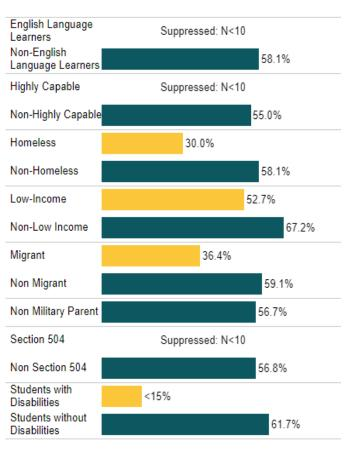
College in the HS/Duel Credit

What percent of high school students completed a dual credit course, over time?

Manson High School







College in the High School 2020-21

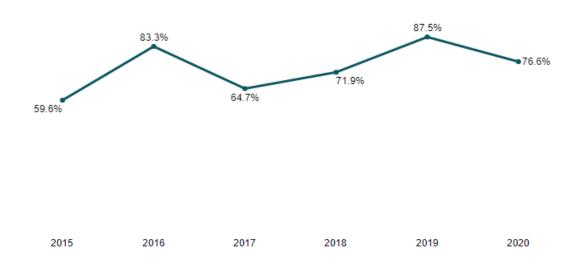
Total Students: 85 51 Female, 34 Male 44 White, 41 Hispanic

48% of students taking CiHS identified Hispanic

Total Courses Taken: 225

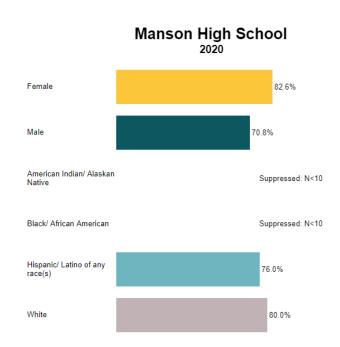
Total College Credits Awarded: 1125

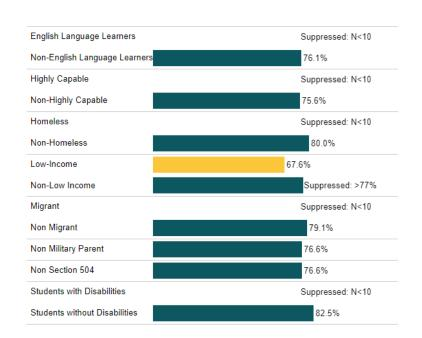
What percent of students passed all their courses in ninth grade over time?



Number of Students Exiting TBIP

	2018-2019	2019-2020	2020-2021
9	0/13 = 0%	1/13 = 8%	1/10 = 10%
10	2/15 = 20%	1/16 = 6%	1/13 = 8%
11	2 /12 = 25%	2/12 = 17%	1/15 = 7%
12	2/9 = 22%	1/9 = 11%	1/5 = 20%
Total exited	6/49 = 12%	5/50 = 10%	4/43 = 9%





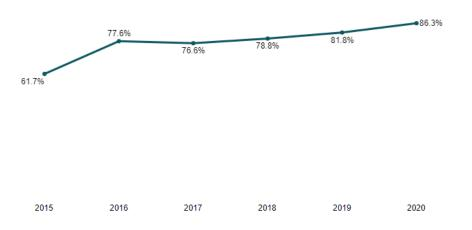
Students exiting TBIP Trend

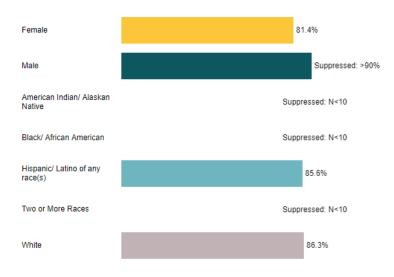
Year	# of St. Exited	ELEM	MS	HS
	District			
2013	12	6	2	4
2014	9	3	4	2
2015	14	7	6	1
2016	16	11	3	2
2017	27	23	4	0
2018	21	17	4	0
2019	28	13	7	8
2020	18	14	0	4
2021	23	11	8	4

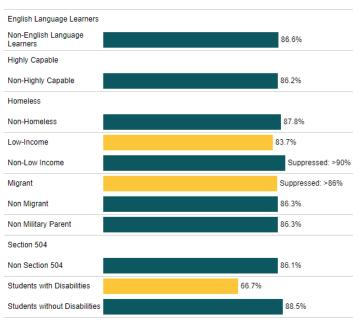
Attendance/Behavior

What percent of students had fewer than two absences per month, on average, over time?

Manson High School

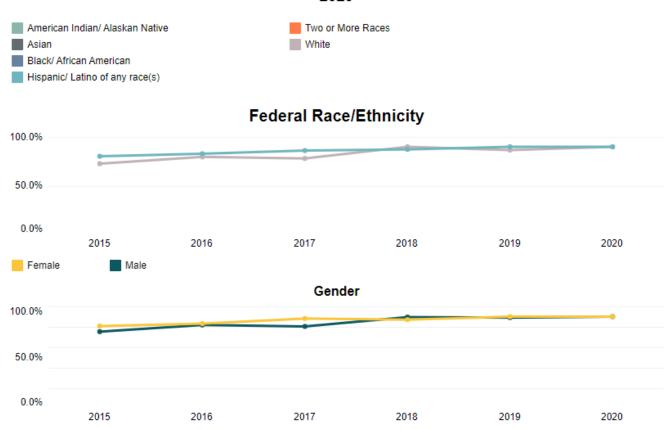






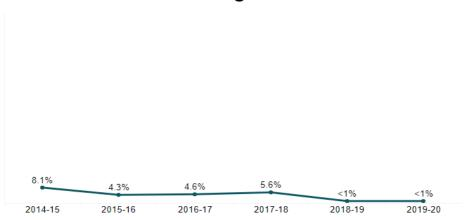
What percent of students had fewer than two absences per month, on average, over time, by student demographics?





What percent of students are excluded in response to a behavioral violation, over time?

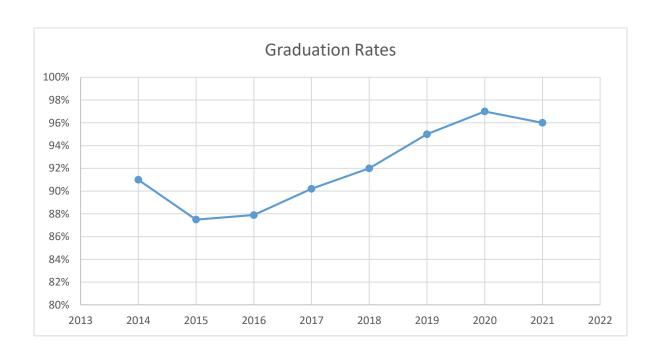
Manson High School

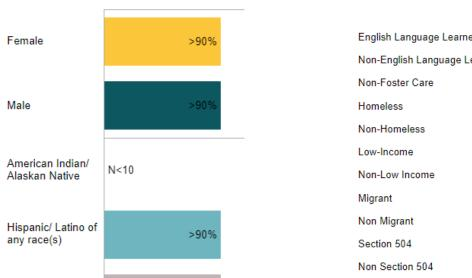




English Language Learners	Suppressed: N<10	
Non-English Language Learners	<1%	
Foster Care	Suppressed: N<10	
Non-Foster Care	<1%	
Highly Capable	Suppressed: N<10	
Non-Highly Capable	<1%	
Homeless	<10%	
Non-Homeless	<2%	
Low-Income	<2%	
Non-Low Income	<5%	
Migrant	<10%	
Non Migrant	<2%	
Non Military Parent	<1%	
Section 504	Suppressed: N<10	
Non Section 504	<1%	
Students with Disabilities	<10%	
Students without Disabilities	<2%	

Graduation Rate

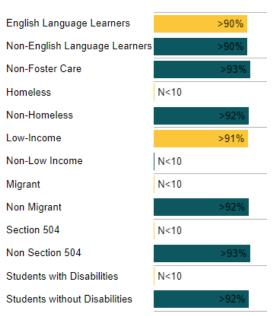




>90%

Graduating

White



Graduating

CLASS OF 2020 ASSESSMENT PATHWAYS

CLASS 2020	ELA	MATH
SBA	36	17
SAT/ACT	0	1
ASVAB	1	4
DUAL CREDIT	0	8
WAIVER	5	11
LDA	2	3
СТЕ	0	0

CLASS OF 2021 ASSESSMENT PATHWAYS

CLASS 2021	ELA	MATH
SBA	38	17
SAT/ACT	0	0
ASVAB	0	0
DUAL CREDIT	3	24
WAIVER	N/A	N/A
LDA	N/A	N/A
СТЕ	12	12

STAR Assessment Scores

Elementary Schoolwide reading and math growth from Fall 20 – Spring 21

